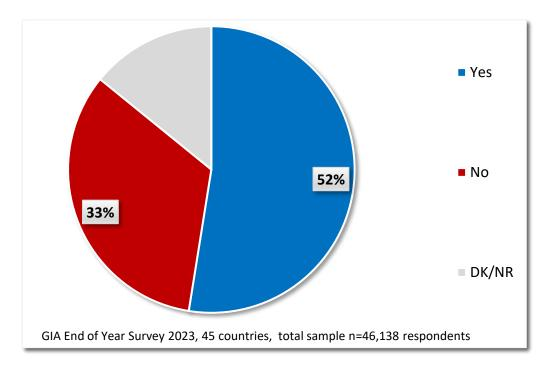
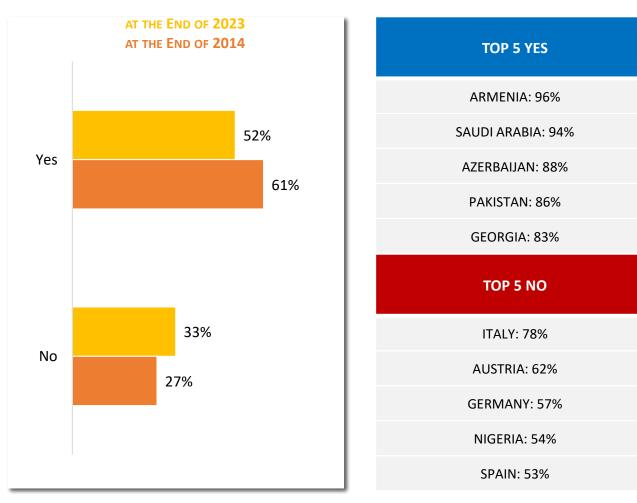


If there were a war that involved (YOUR COUNTRY), would you be willing to fight for your country?





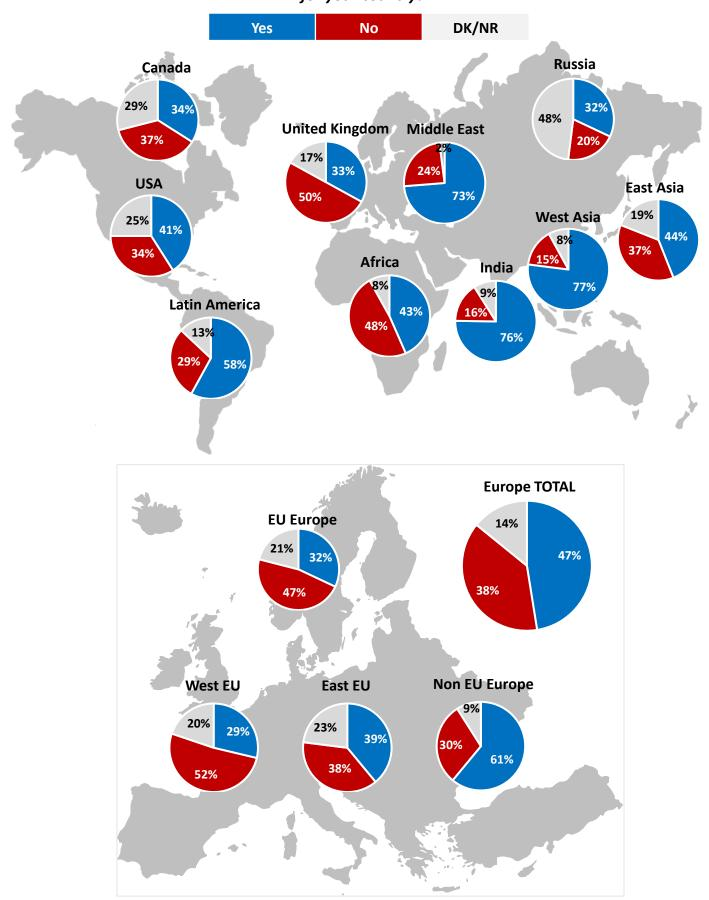
Minor deviations due to rounding are possible

FIGHT FOR YOUR COUNTRY

Dira Dictoritation

INTERNATIONAL

GALLUP Nordic If there were a war that involved (YOUR COUNTRY), would you be willing to fight for your country?



Minor deviations due to rounding are possible

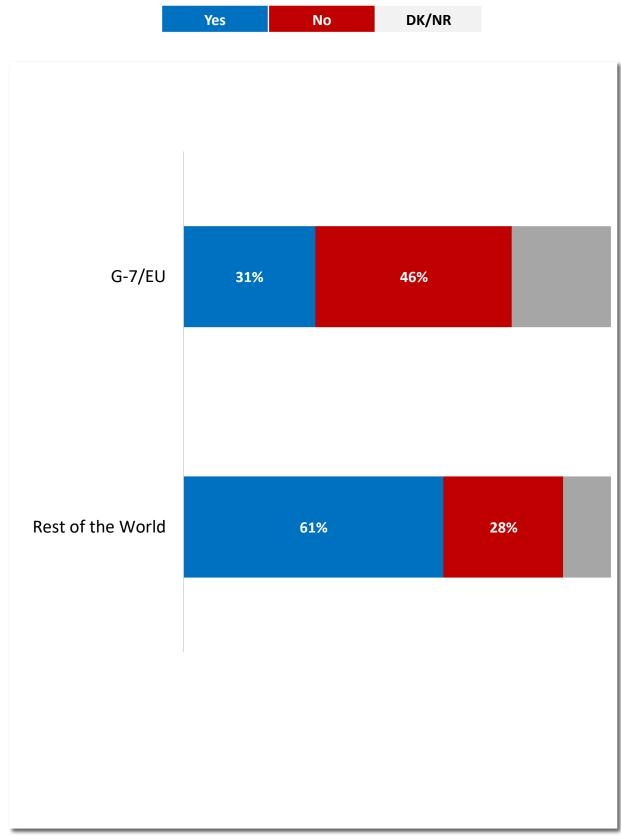


Carpen Address Tests

If there were a war that involved (YOUR COUNTRY), would you be willing to fight for your country?

Dira Dic matalitic Minimum at

INTERNATIONAL



FIGHT FOR YOUR COUNTRY

Dira Dic mataliti Ministration

INTERNATIONAL

GALLUP Nordic If there were a war that involved (YOUR COUNTRY), would you be willing to fight for your country?

(Countries presented in alphabetical order)

Country	Yes	Q	DK/NR
Global Average	52%	33%	14%
AFGHANISTAN	82%	14%	5%
ALBANIA	60%	28%	12%
ARGENTINA	47%	25%	29%
ARMENIA	96%	2%	2%
AUSTRIA	20%	62%	18%
AZERBAIJAN	88%	9%	3%
BOSNIA & HERZEGOVINA	40%	47%	13%
BULGARIA	30%	42%	29%
CANADA	34%	37%	29%
ECUADOR	58%	33%	8%
GEORGIA	83%	12%	5%
GERMANY	23%	57%	20%
HONG KONG	28%	42%	30%
INDIA	76%	16%	9%
INDONESIA	60%	23%	18%
IRAN	74%	22%	4%
IRAQ	71%	29%	*
ITALY	14%	78%	8%
JAPAN	9%	50%	41%

Minor deviations due to rounding are possible

FIGHT FOR YOUR COUNTRY

CHE REPORT

INTERNATIONAL

GALLUP Nordic If there were a war that involved (YOUR COUNTRY), would you be willing to fight for your country?

(Countries presented in alphabetical order)

Country	Yes	Q	DK/NR
KAZAKHSTAN	58%	26%	16%
KENYA	56%	43%	1%
KOSOVO	79%	14%	7%
NORTH MACEDONIA	34%	51%	15%
MALAYSIA	68%	19%	13%
MEXICO	63%	32%	6%
MOLDOVA	55%	39%	6%
NIGERIA	30%	54%	16%
PAKISTAN	86%	8%	6%
PERU	64%	29%	6%
PHILIPPINES	48%	43%	8%
POLAND	45%	32%	23%
PORTUGAL	39%	37%	24%
ROMANIA	42%	39%	19%
RUSSIA	32%	20%	48%
SAUDI ARABIA	94%	2%	3%
SERBIA	36%	50%	14%
REPUBLIC OF KOREA	46%	36%	18%
SPAIN	29%	53%	18%
SWEDEN	47%	25%	28%
SWITZERLAND	41%	38%	20%
SYRIA	55%	42%	3%
THAILAND	50%	39%	10%
UKRAINE	62%	33%	4%
UK	33%	50%	17%
USA	41%	34%	25%

Minor deviations due to rounding are possible